


New Vision New Life™

# Refractive Lens Exchange (RLE)



## What is Refractive Lens Exchange (RLE)?

Refractive Lens Exchange is a surgical procedure where the natural crystalline lens is removed and replaced with a clear artificial lens.

This clear artificial lens is also called an Intra Ocular Lens (IOL). What the artificial lens does is replace the natural lens inside your eye and change the optical power of your eye at the same time. This means that you will no longer depend on glasses or contact lenses to see well.

#### How long does the RLE procedure take? Is it safe?

RLE procedure only takes our experienced surgeons not more than 30 minutes to complete. RLE is usually done one eye at a time.

Being the most common surgical procedure in the world, RLE is performed approximately on 1.5 million people every year.

> It is the only safe and proven treatment for Cataract.

> > Retina

Crystalline – Lens

Iris

### **Rediscover Your Youthful Vision**

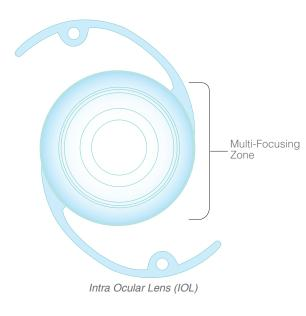
### **RLE Is For Those Who...**

- Want to reduce or eliminate their dependencies on glasses
- May not suitable for Lasik or lens implant
- Over 18 years old with consistent refractive error (eye power)
- With age related reading difficulties
- Good general health

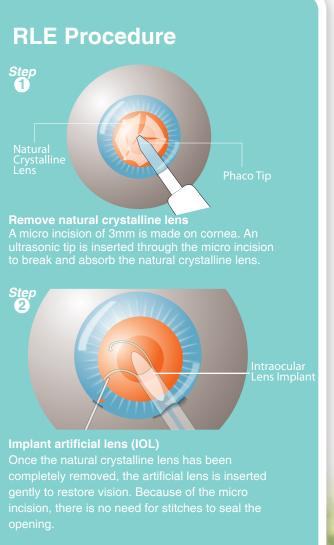
### **IOL Options**

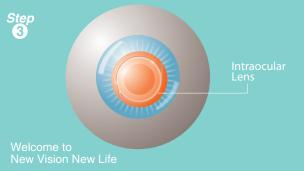
In Optimax, we offer wide range of Intra-Ocular Lens (IOL). Our Ophthalmologist will assist you to choose the IOL that benefits you the most.

- Monofocal
- Monofocal toric
- Multifocal
- Multifocal toric









### **Benefits Of RLE**

- Restore distance vision
- Reserve reading ability (with multifocal IOL)
- Eliminate the need of cataract surgery in future
- Fast vision recovery
- Predictable outcome

A Refractive Lens Exchange will enhance your overall quality of life. By selecting multifocal lens, you will even restore your reading vision.

> Make an appointment with us to find out whether you are a candidate for RLE! We are always ready to deliver a new vision, a new life. Contact us at 1800-88-1201 or email us at hq@optimax.com.my

## WHY CHOOSE OPTIMAX



#### **Experience**

Since1995, we are among the professionals to perform Lasik in Malaysia. Today, we boast over 95,000 satisfied clients.



#### Modern Technology

From diagnosis equipment to sophisticated laser engineering, modern technologies are used.



#### **Total Convenience**

With a comprehensive network covering most cities in Malaysia, customers can keep in touch with us more easily.



#### **ISO Certified**

We are a corporation in Malaysia providing world-class Lasik services that fulfil stringent ISO requirements.



#### **Trusted Team of Professionals**

We are occupied with a resident multi-specialty Ophthalmologist, practicing Optometrist, Vision Consultant, Nurses and Laser Engineer.

#### Life Time Warranty

Our Vision For Life program warrants your Lasik vision for a lifetime.\*



#### **HPMRS**

All our Lasik procedures achieved results of 99% in functional visual acuity and 100% in safety tests audited by the Healthcare Performance Measurement Report System (HPMRS).\*\*

\*Terms and conditions apply \*\*Audited by third party



New Vision New Life™

#### OPTIMAX EYE SPECIALIST CENTRE SDN BHD (329776-D)

#### TAMAN TUN DR. ISMAIL (HQ)

Unit 2-2-1, Bangunan AHP, Jalan Tun Mohd Fuad 3, Taman Tun Dr Ismail, 60000 Kuala Lumpur. Tel: 03-7722 3177 / 03-7728 3177

 KLANG
 +603-3323 7742

 SHAH ALAM
 +603-5510 2535

 SUNWAY
 +603-5621 3388

 SRI PETALING
 +603-9057 7300

 SEREMBAN
 +606-761 0900

 JOHOR
 +607-295 2522

 KUCHING
 +6082-579 085



#### **OPTIMAX EYE SPECIALIST HOSPITAL (PENANG)**

223, Jalan Masjid Negeri, 11600 Penang. Tel: 04-282 3522 Fax: 04-281 2492 Email: penang@optimax.com.my

#### www.optimax2u.com Toll Free: 1800 88 1201



DISCLAIMER: The information in this brochure is not intended to be a substitute for professional medical advice, diagnosis or treatment. All content, including text, graphics, images and information is for general information purposes only. If you have persistent vision health problems or if you have further questions, please consult our ophthalmologists.

For internal distributions only.